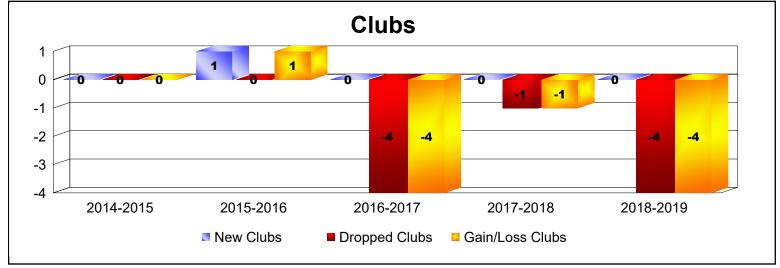
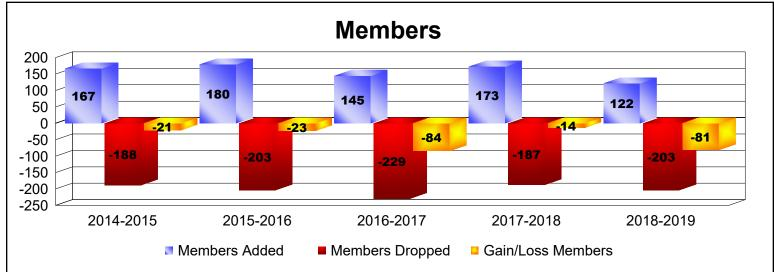
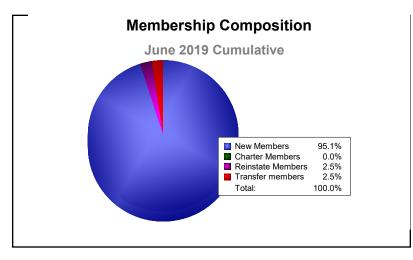
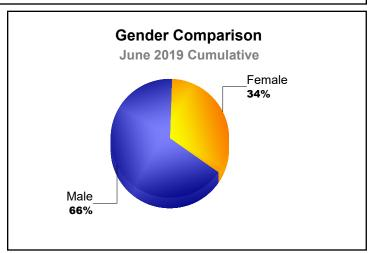
District 13 OH4 As of June 2019 Cumulative

Year	New Clubs	Dropped Clubs	Gain/ Loss Clubs	New Members	Charter Members	Reinstate Members	Transfer Members	Total Member Added	Total Members Dropped	Gain/ Loss Members
2014-2015	0	0	0	148	4	9	6	167	-188	-21
2015-2016	1	0	1	131	22	19	8	180	-203	-23
2016-2017	0	-4	-4	125	9	6	5	145	-229	-84
2017-2018	0	-1	-1	154	1	12	6	173	-187	-14
2018-2019	0	-4	-4	116	0	3	3	122	-203	-81
Average	0	-2	-2	135	7	10	6	157	-202	-45









MBR0065 Page 1 of 1 10/23/2019 1:29:21PM